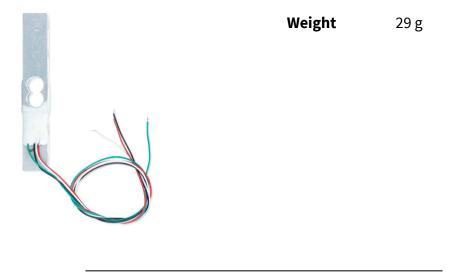


LOAD CELL MODULE HIGH-PRECISION 20KG



DESCRIPTION

Load cell is a small device that is able to weigh the load on it. Due to the load, it provides very small output voltages that need to be amplified (eg using op-amp or ADC with a built-in op-amp) to find the use for the module. It incorporates two invariable two variable resistors connected to the Wheatstone Bridge. This sensor is made from high-quality materials, so it does not get affected by high temperature or continous load. You need to connect it with the HX711 to read information with Croduino.

FEATURES

Max. load: 20kgVoltage: 5-10V

• Output: 2 ±0.1 mV/V


• Dimensions: 12.7 x 12.7 x 80 mm / 0.5" x 0.5" x 3.1"


USEFUL LINKS

OTHER IMAGES

PN: 108348 Page: 1







Weight 29 g