
Features:

- Wide Operating Voltage 90 to 264 VAC,47 to 63 Hz
- IEC-320-C14 Input Inlet
- Optional Output Connector (See page appendix)
- Single Output
- Class I
- Energy Star 2.0, Efficiency level V
- 2 year warranty



Electrical Characteristics:

Vin	Safety Approvals Input Voltage Range		100~240VAC
	Operate Voltage Range		90~264VAC
fin	Input Frequency		47~63Hz
Ро	Output Power Range		See rating chart
Vo	Output Voltage Range		See rating chart
lo	Output Current Range		See rating chart
lil	Input Current (Low Line)	lo=Full load, Vin=100VAC	0.93A
lih	Input Current (High Line)	lo=Full load, Vin=240VAC	0.93A
Ir	Low Line Inrush Current	lo=Full load, 25°C, Cool start, Vin=115VAC	45A (max.)
	High Line Inrush Current	lo=Full load, 25°C, Cool start, Vin=230VAC	90A (max.)
Eff	Efficiency	lo=Full Load, Vin=230VAC	83~90%
REG-i	Line Regulation	lo=Full Load	0.5~1%
REG-o	Load Regulation Vin=230VAC		4~5%
OCP	Over Current Protection Over Current Protection		110~150%
Ttr	Time of Transient Response lo=Full Load to Half Load, Vin=100VAC		4mS (max.)
Th	Hold-Up Time lo=Full Load, Vin=110VAC		10mS (min.)
Ts	Start Up Time	lo=Full Load, Vin=100VAC	2S (max.)
Vp-p	Ripple & Noise(Peak to Peak)	Full Load, Vin=90VAC	1% (max.)
llk	Safety Ground Leakage Current	Vin=240VAC/60Hz	0.75mA (max.)
тс	Temperature Coefficient	All output	±0.04%/°C
Pno	No-Load Power Consumption	No load, Vin=230VAC	See rating chart
Vps	Dielectric Withstanding Voltage for Primary to secondary	Primary to secondary	4242VDC (min.)
Vpg	Dielectric Withstanding Voltage for Primary to PE	Primary to PE	2550VDC (min.)
Ris	Isolation Resistance	Test Voltage=500VDC	50MΩ (min.)



POS SystemAV EquipmentIndustrial PCNote PC

- Charger - LED Lighting



LPS INTER ROHS2 DEBRITATION ROHS2 2011/65/EU

UL/c-UL(UL 60950-1:2nd Edition) TUV/GS(EN 60950-1:2nd Edition)

The SPU41A-102 is available on NRCan mark.



Environmental

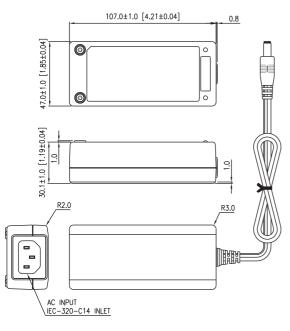
То	Operating Temperature	See derating curve
Ts	Storage Temperature	-40~85°C
Но	Operating Humidity	0~95%
Hr	Storage Humidity	0~95%
MTBF	Operating Temperature at 25°C, Calculated per MIL-HDBK-217F	0.1M Hrs (min.)
Pd	Derate linearly from 100% load at 40°C to 50% load at 70°C	

Output Voltage And Current Rating Chart (Single Output) :

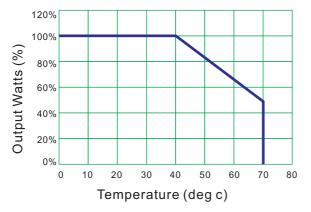
Model Number	Output Voltage	Output Current	Total Regulation	Max. Output Power	Pno (max.)
SPU41A-102	5 ~ 5.99 VDC	5.00 A	5%	30W	0.3W
SPU41A-103	6.5 ~ 8 VDC	5.00 ~ 3.75 A	5%	30W	0.3W
SPU41A-104	8 ~ 11 VDC	4.375 ~ 3.18 A	5%	35W	0.3W
SPU41A-105	11 ~ 13 VDC	3.64 ~ 3.07 A	5%	40W	0.3W
SPU41A-106	13 ~ 16 VDC	3.07 ~ 2.50 A	5%	40W	0.3W
SPU41A-107	16 ~ 21 VDC	2.50 ~ 1.90 A	5%	40W	0.3W
SPU41A-108	21 ~ 27 VDC	1.90 ~ 1.48 A	3%	40W	0.3W
SPU41A-109	27 ~ 33 VDC	1.48 ~ 1.21 A	3%	40W	0.3W
SPU41A-110	33 ~ 40 VDC	1.21 ~ 1.00 A	2%	40W	0.3W
SPU41A-111	40 ~ 48 VDC	1.00 ~ 0.83 A	2%	40W	0.3W

SPU41A-102~104 are required to use AWG#16 / 4FT output cable. SPU41A-105~107 are required to use AWG#18 / 4FT output cable. SPU41A-108~111 are required to use AWG#18 / 6FT output cable The electrical characteristics will be changed by modified output cable

Mechanical Specifications:



Derating Curve :



Note:

- 1. Dimensions are shown in mm.
- Weight: 265~280gs approx.
 Optional output connector:
- See page Appendix.

- 1. Operating Temperature: 0 to 70°C
- 2. Derate linearly from 100% load at 40°C to 50% load at 70°C