

1516784

https://www.phoenixcontact.com/us/products/1516784

Please be informed that the data shown in this PDF document is generated from our online catalog. Please find the complete data in the user documentation. Our general terms of use for downloads are valid.



Distributor box, application: Standard, extended requirements, connection method: M12 socket Metal, number of slots: 4, number of positions: 4, coding: A, slot assignment: single, status display: yes, PNP; master cable connection: Pluggable screw connection 180°, shielding: no

Your advantages

- · Safety in the field, thanks to molded housing and high degree of protection
- · Convenient: increased machine availability thanks to quick and easy diagnostics
- · Save time, thanks to installation with SPEEDCON fast locking system
- · Flexible: distributor box with connector hood for on-site assembly

Commercial data

Item number	1516784
Packing unit	1 pc
Minimum order quantity	1 pc
Sales key	BF42
Product key	AF3CCD
Catalog page	Page 264 (C-2-2019)
GTIN	4017918967512
Weight per piece (including packing)	247.2 g
Weight per piece (excluding packing)	240 g
Customs tariff number	85366990
Country of origin	DE



https://www.phoenixcontact.com/us/products/1516784



Technical data

Notes

Note regarding documentation	For details about the PCB connectors used, refer to the technical data for MC 1,5/10-STF-3,5 (1847204)
Assembly note	NOTE: Observe the permissible bending radii when routing cables, since the degree of protection may be at risk if the bending forces are too high. Reduce mechanical loads upstream of the connector, e.g., by using cable ties.
Note on application	Unused slots are to be sealed off prior to commissioning. Suitable sealing elements are to be found under "Accessories".

Product properties

Product type	Distributor box
Application	Standard, extended requirements
Number of positions	4
Number of slots	4
Coding	A
LED	yes

System properties

Local diagnostics

Monitored function	Supply voltage per module
Optical representation	Green LED

Electrical properties

Max. operating voltage U _{max}	30 V DC
Local diagnostics	Supply voltage per module Green LED
	Status display I/O Yellow LED
Nominal voltage U _N	24 V DC
Rated current, total	10 A
	2x 8 A (For electrical isolation)
Max. current carrying capacity per path	2 A
Current carrying capacity per slot	4 A

Connection data

Conductor connection

Sensor/actuator connection system	M12 socket
Conductor cross section Flexible signal line	0.14 mm² 1.5 mm²
Conductor cross section Flexible power supply	0.14 mm² 1.5 mm²
Connection cross section AWG Flexible signal line	26 16
Connection cross section AWG Flexible power supply	26 16
Stripping length Signal line	7 mm
Stripping length of the sheath	50 mm (Master cable)



1516784

https://www.phoenixcontact.com/us/products/1516784

Tightening torque, cover screw	0.35 Nm
Tightening torque slot sensor/actuator cable	0.4 Nm
Tightening torque of mounting screw for fixing the housing	0.5 Nm
Tightening torque, union nut	2.5 Nm
Pin assignment	
Slot/position = Wire color or connection	1 / 4 (A) = 1 / 4
	2 / 4 (A) = 2 / 4
	3 / 4 (A) = 3 / 4
	4 / 4 (A) = 4 / 4
	1-4 / 1 (+ 24 V) = U _N
	1-4 / 3 (0 V) = 0 V
	1-4 / 5 (PE) = PE
Signaling	

Si

Status display present	yes
------------------------	-----

Dimensions

Dimensional drawing	9.5 OA.5 117 9.5 OA.5 1 OA.5
Width	58 mm
Height	45 mm
Length	117 mm

Material specifications

Material Threaded sleeve	Die-cast zinc
Material Housing	PBT
Material Molding compound	PUR
Flammability rating according to UL 94	V0
Seal material O-ring	NBR
Contact material	Cu alloy
Contact surface material	gold-plated
Contact carrier material	PA
Material of contact, master cable side	CU alloy
Material of the contact carrier on the master cable side	PA 6.6 V0
Material of contact surface, master cable side	gold-plated

Cable/line

External cable diameter	7 mm 12 mm
Connection method	Pluggable screw connection



1516784

https://www.phoenixcontact.com/us/products/1516784

Environmental and real-life conditions

Ambient conditions

Degree of protection	IP65
	IP67
	IP69K
Ambient temperature (operation)	-30 °C 80 °C

Standards and regulations

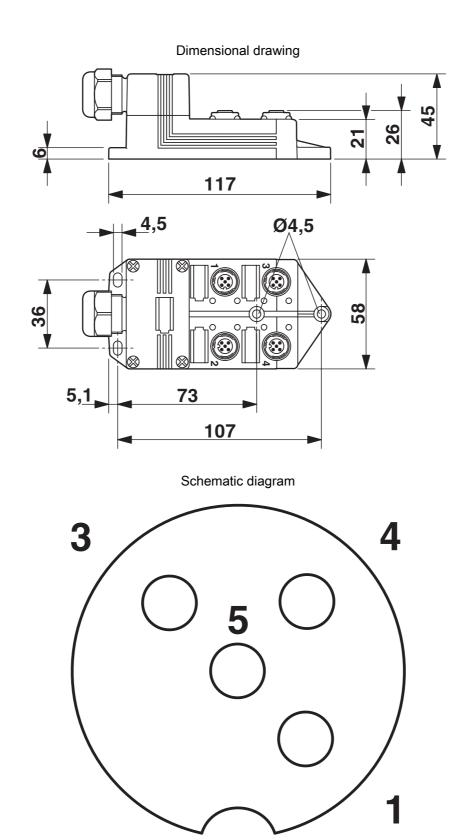
Standard designation	M12 connector
Standards/specifications	IEC 61076-2-101



https://www.phoenixcontact.com/us/products/1516784



Drawings

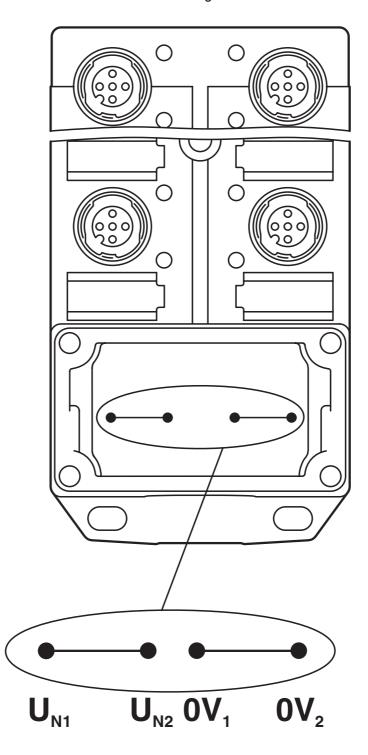


1516784

https://www.phoenixcontact.com/us/products/1516784



Schematic diagram



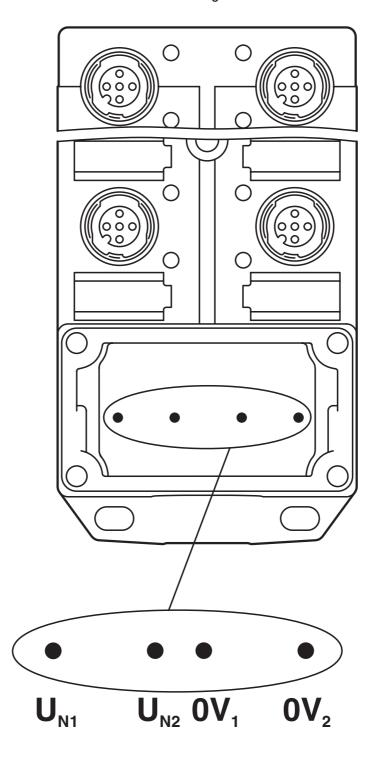
Potential U_{N1} and U_{N2} bridged. Potential assignment: U_{N1} = U_{N2} = slots 1,2,3,4.

1516784

https://www.phoenixcontact.com/us/products/1516784



Schematic diagram



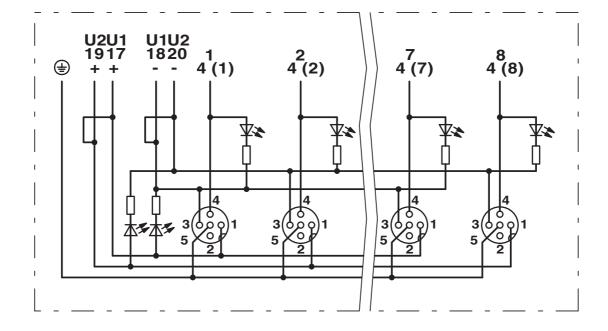
Electrically isolated. Potential assignment: $\rm U_{N1}$ = slots 1,3 and $\rm U_{N2}$ = slots 2,4.



1516784

https://www.phoenixcontact.com/us/products/1516784

Circuit diagram





1516784

https://www.phoenixcontact.com/us/products/1516784

Approvals

To download certificates, visit the product detail page: https://www.phoenixcontact.com/us/products/1516784

. 91	cUL Recognized Approval ID: E118976				
		Nominal voltage U _N	Nominal current I _N	Cross section AWG	Cross section mm ²
		24 V	3 A	-	-

71	UL Recognized Approval ID: E118976				
		Nominal voltage U _N	Nominal current I _N	Cross section AWG	Cross section mm ²
		24 V	3 A	-	-

al II ue Ra	ecognized



1516784

https://www.phoenixcontact.com/us/products/1516784

Classifications

UNSPSC 21.0

ECLASS

ECLASS-11.0	27440111
ECLASS-12.0	27440111
ECLASS-13.0	27440111
ETIM	
ETIM 9.0	EC003558
UNSPSC	

31251500



1516784

https://www.phoenixcontact.com/us/products/1516784

Environmental product compliance

EU RoHS

Fulfills EU RoHS substance requirements	Yes, No exemptions
China RoHS	
Environment friendly use period (EFUP)	EFUP-E
	No hazardous substances above the limits
EU REACH SVHC	
REACH candidate substance (CAS No.)	No substance above 0.1 wt%

Phoenix Contact 2025 @ - all rights reserved https://www.phoenixcontact.com

Phoenix Contact USA 586 Fulling Mill Road Middletown, PA 17057, United States (+717) 944-1300 info@phoenixcon.com