

90W Single Port Multi-Gig Passive Power-over-Ethernet Injector



Features

- Single Source 4 Pair Power Current Sharing
- DoE Level VI Compliant
- ErP/Ecodesign Directive 2009/125/EC Regulation EU 2019/1782 Compliant
- 4 Pair Power +3,6,4,5 / 1,2,7,8
- Multi-Gigabit Compatible (1G, 2.5G, 5G, 10G)
- Diagnostic LEDs
- Full Protection OCP, OVP
- Limited Power Source
- 1 Year Warranty

Applications

- Satellite Receiver
- Wireless Network Access Points
- LCD Displays
- Security Cameras
- Kiosks
- Computer Workstations

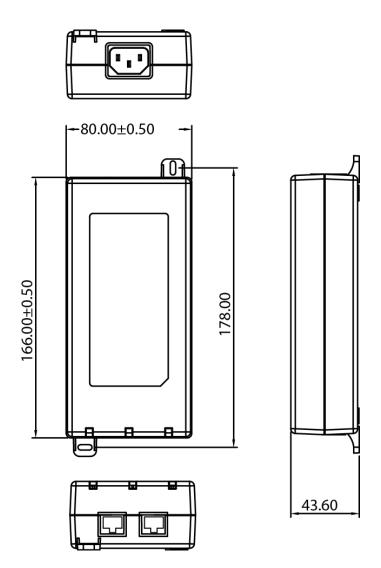


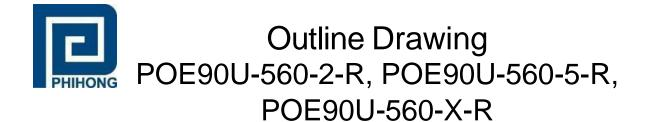
POE90-560-X Specifications¹

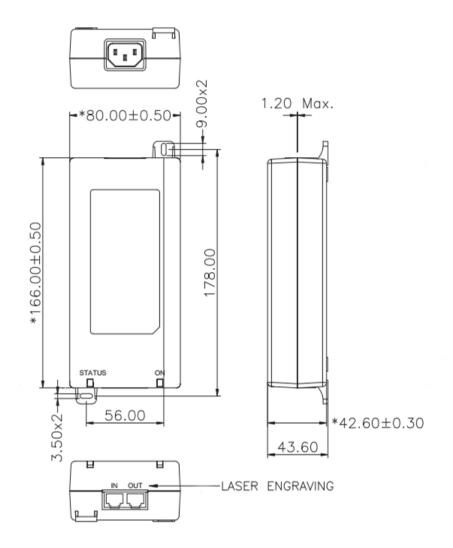
Model		POE90U-560-R	POE90U-560-2-R ²	POE90U-560-5-R ²	POE90U-560-X-R ²	
Output	DC Output Voltage	56.0V	56.0V	56.0V	56.0V	
	Max Current	1.6A	1.6A	1.6A	1.6A	
	Output Power	89.6W	89.6W	89.6W	89.6W	
	Data Speed	1G	2.5G	5G	10G	
	Regulation ³	54 - 57Vdc				
	Ripple & Noise P-P(max) ⁴	200mV				
Input	AC Input Voltage Range	90 to 264VAC				
	AC Input Frequency	47 to 63Hz				
	Input Current	2.5A (RMS) max for 120Vac/max load; 1.2A (RMS) max for 240Vac/max load				
	Inrush Current	50A (RMS) max for 115VAC; 75A (RMS) max for 240VAC				
	No Load Power Consumption at 115VAC Input	≤ 0.21W				
	No Load Power Consumption at 230VAC Input	≤ 0.21W				
	115VAC Average Efficiency ⁵	≥ 88%				
	230VAC Average Efficiency ⁵	≥ 88%				
	230VAC 10% Load Efficiency ⁵	≥ 79%				
	Leakage Current	3.5mA max for 264VAC, 50Hz				
Protection	Over-Voltage	Voltage between 2 SELV conductors shall not exceed 42.4Vpk or 60VDC for longer than 0.2seconds. Moreover a limit of 71VPK or 120VDC shall not be exceeded. – Latching.				
	Short Circuit	The output can be shorted permanently without damage.				
	Over-Current	Output #1(OUT) <1750mA; Output #2(OUT) <1750mA Output #1 and #2 combined (OUT) <3500mA				
Environmental	Operating Temperature	-20°C to +60°C				
	Non-Operating Temperature	-20° to +65°C				
	Operating Humidity	5 to 90%				
Safety Approvals and EMC	Insulation Resistance	Primary to Secondary: >10M OHM 500VDC				
	Standards	cULus 60950-1, cULus 62368-1, IEC60950-1, IEC 62368-1				
	EMI Emissions	FCC Part 15 Class B, CAN ICES-003(B)/NMB-003(B), EN 55032/CISPR 32 Class B Conducted and Radiated, AS/NZS 3548				
	Harmonic Current Emissions	IEC 61000-3-2				
	Voltage Fluctuations & Flicker	IEC 61000-3-3				
	Immunity	EN 55035/CISPR 35: IEC 61000-4-2 (Contact: ±4KV, Air: ±8KV), IEC 61000-4-3, IEC 61000-4-4, IEC 61000-4-5 (± 2kV), IEC 61000-4-6, IEC 61000-4-11				
Mechanical	Dimensions (L x W x H)	166mm (6.53in) x 80mm (3.15in) x 44mm (1.73in)				
	Weight	500g				
	Output Connection	+pins 3, 6, 4, 5 / -pins 1, 2, 7, 8				
	LED Indicators	Blue Solid – Power good, "ON" output active				
Notes	 The specifications defined are at ambient temperature of 25°C, unless otherwise specified. Built-to-order. Minimum order quantities apply. Voltage to be measured within 5cm of RJ45 output connector. 20MHz bandwidth frequency oscilloscope, add a 0.1µF multilayer Cap. and Low ESR Electrolytic Cap. (10µF) at output connector terminals (nominal line voltage, full load). Efficiency is measured after 30 minutes burn-in. 					



Outline Drawing POE90U-560-R







Phihong is not responsible for any error and reserves the right to make changes without notice. Please visit our website at www.phihong.com for the most up-to-date specifications and contact information. Revised 9/19/2024



Supplier's Declaration of Conformity 47 CFR § 2.1077 Compliance Information

Phihong USA Corporation 47800 Fremont Boulevard Fremont, CA 94538 Telephone: (510) 445-0100 www.phihong.com

This device complies with/The devices in this product series comply with part 15 of the FCC Rules. Operation is subject to the following two conditions: (1) This device may not cause harmful interference, and (2) this device must accept any interference received, including interference that may cause undesired operation.



C14 Line Cords - Sold Separately

Model		AC30UNA-R	AC30UEU-R	AC30UUK-R
	Plug Type	North America NEMA 5-15P	Continental Europe CEE 7VIII	United Kingdom BS 1363
	Connector	IEC320 C13	IEC320 C13	IEC320 C13
	Wire Size	18 AWG	0.75mm	1.0mm
Specifications	Temperature	60ºC	70ºC	70 ºC
	Amperage Rating	10A	6A	10A
	Voltage Rating	125V	250V	250V
	Cable Length	1830mm	1830mm	2500mm
Safety Appro	ovals	CSA; UL	CEBEC; DEMKO; DVE; FIMKO; GOST; IMQ; KEMA; NEMKO; NF; OVE; SEMKO	BSI; Safety Mark
Photos			201	F
		The statement	The statement	The second second



C14 Line Cords Outline Drawings

