

40W isolated AC-DC converter with ultra-wide, ultra-high 85 - 900VAC input for coalmine



FEATURES

- Specially designed for electrical equipment in coal mining industry
- Ultra-wide 85 900VAC input voltage range
- Industrial grade operating temperature: -25℃ to **+70**℃
- High I/O isolation test voltage of 4000VAC
- High reliability, high efficiency, long lifespan
- Output short circuit, over-current and over-voltage protection
- Immunity, EFT/Surge: ±4KV perf. Criteria B

PVA40-27Bxx series is a special power supply designed for customers who provide electrical equipment for coal mining industry to meet the requirements of safety in providing power supply, easy mounting and technology innovation etc. It features ultra-wide input voltage range from 85 to 900VAC which covers 127/220/380/660VAC used in coal mining industry, high isolation voltage, excellent EMS performance, multiple protections and high efficiency. They are widely used in monitoring and security sectors of coal mining industry.

Selection Guide						
Part No.*	Output Power	Nominal Output Voltage and Current (Vo/Io)	Efficiency at 380VAC (%) Typ.	Capacitive Load (µF) Max.		
PVA40-27B18	40W	18V/2222mA	86	1000		
PVA40-27B24	40W	24V/1667mA	86	800		
PVA40-27B30	40W	30V/1333mA	86	600		
Note: "I lee suffix "H" for can be used in barsh working conditions in coal mines (with transient peak voltage)						

Note: *Use suffix "H" for can be used in harsh working conditions in coal mines (with transient peak voltage).

Input Specification	าร					
Item	Operating Conditions	Min.	Typ.	Max.	Unit	
Input Voltage Range		85		900	VAC	
Input Current	127VAC			0.85		
	380VAC			0.55		
	660VAC			0.35	Α	
Inrush Current	660VAC			140		
	900VAC			180		
External Input Fuse		(brand: A	1000VAC/2A, required (brand: Adler models: A851200b00 base models: BH300)			
Hot Plug			Unavailable			

ltere	On exating Conditions				Many	المتعال ا		
Item	Operating Conditions	Operating Conditions			Max.	Unit		
Output Voltage Accuracy	All load range	All load range						
Line Regulation	Rated load	Rated load				%		
Load Regulation	10% - 100% load			±l				
Ripple & Noise*	20MHz bandwidth (peo	20MHz bandwidth (peak-to-peak value)			200	mV		
Temperature Coefficient						%/ °C		
Short Circuit Protection					Hiccup, continuous, self-recovery			
Over-current Protection		≥110%lo, hiccup, self-recover			ry			
	18V output 24V output 30V output		≤30VDC					
Over-voltage Protection			≤35VDC					
			≤45VDC					
Min. Load			0			%		
Llold un Tinoo	Room temperature,	380VAC input		60				
Hold-up Time	full load 660VA	660VAC input		240		ms		

Note: * The "Tip and barrel method" is used for ripple and noise test, please refer to PV Converter Application Notes for specific information

MORNSUN[®]

MORNSUN Guangzhou Science & Technology Co., Ltd.

MORNSUN Guangzhou Science & Technology Co., Ltd. reserves the copyright and right of final interpretation

AC/DC Converter

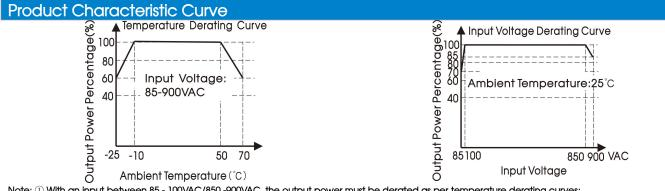
PVA40-27Bxx Series

MORNSUN®

General S	Specification	าร					
Item		Operating Conditions	Min.	Тур.	Max.	Unit	
Isolation Input - output		Electric Strength Test for 1 min., leakage current ${\leqslant}3\text{mA}$	4000			VAC	
Insulation Resi	istance	500VDC		≥50x10 ⁶		Ω	
Operating Temperature			-25		+70	°C	
Storage Temperature			-40		+85	°C	
Storage Humidity					95	%RH	
Power Derating		-25℃ to -10℃	2.7			9/ /°C	
		+50 ℃ to +70 ℃	2.0			%/ ℃	
		85V-100VAC	2.0			01.0.40	
		850V-900VAC	0.3			%/VAC	
Switching Free	quency			65		kHz	
MTBF		MIL-HDBK-217F@25°C	≥300,000) h			

Mechanical Specifications				
Dimensions	38.00 x 82.00 x 32.00mm			
Weight	240g (Typ.)			
Cooling Method	Free air convection			

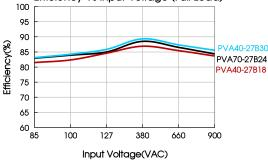
Electromagnetic Compatibility (EMC)							
	ESD	IEC/EN61000-4-2	Contact ±6KV	perf. Criteria B			
	RS	IEC/EN61000-4-3	10V/m	perf. Criteria A			
Immunity	EFT	IEC/EN61000-4-4	±4KV	perf. Criteria B			
	Surge	IEC/EN61000-4-5	line to line ±2KV/line to ground ±4KV	perf. Criteria B			
	CS	IEC/EN61000-4-6	10Vr.m.s	perf. Criteria A			

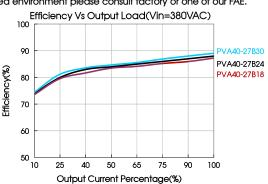


Note: ① With an input between 85 - 100VAC/850 -900VAC, the output power must be derated as per temperature derating curves; ② The point-solution capacitors have a constant lifetime, the service life depends on the actual ambient temperature, operating in harsh environments can affect the life of a product, shorten the service life of the product, it is not recommended that the product work in high temperature environment below 65°C for a long time;

③ This product is suitable for applications using natural air cooling; for applications in closed environment please consult factory or one of our FAE.

Efficiency Vs Input Voltage (Full Load)





MORNSUN®

MORNSUN Guangzhou Science & Technology Co., Ltd.

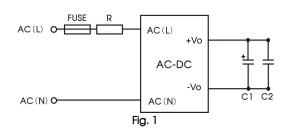
2024.07.02-A/4 Page 2 of 4

MORNSUN Guangzhou Science & Technology Co., Ltd. reserves the copyright and right of final interpretation

PVA40-27Bxx Series

Design Reference

1. Typical application

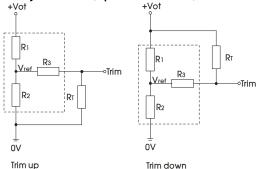


Model	FUSE	C1	C2	R
PVA40-27Bxx	1000VAC/2A, required (brand: Adler models: A851200b00 base models: BH300)	luF	10uF	1.4Ω/≥5W

Output Filter Components:

We recommend using an electrolytic capacitor with high frequency, and low ESR rating for C1 (refer to manufacture's datasheet). Choose a capacitor voltage rating with at least 20% margin, in other words not exceeding 80%. C2 is a ceramic capacitor used for filtering high-frequency noise.

2. Trim Function for Output Voltage Adjustment (open if unused)



TRIM resistor connection (dashed line shows internal resistor network)

Calculating Trim resistor values:

				esistor value; fined parameter;	
Vout	R1(K Ω)	R2(K Ω)	R3(K Ω)	Vref(V)	Vot(V)
18V	6.20	1	1	2.5	Resulting trimmed
24V	8.66	1	1	2.5	output voltage,
30V	8.80	0.79	1	2.5	range $\leq \pm 10\%$

3. For more information Please find the application notes on www.mornsun-power.com



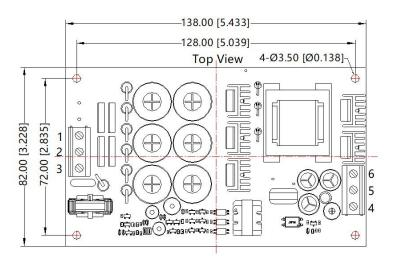
MORNSUN Guangzhou Science & Technology Co., Ltd.

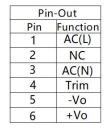
MORNSUN Guangzhou Science & Technology Co., Ltd. reserves the copyright and right of final interpretation

2024.07.02-A/4

Page 3 of 4

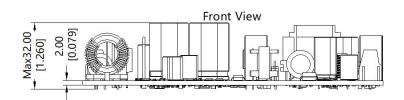
Dimensions and Recommended Layout





THIRD ANGLE PROJECTION

MORNSUN®



Note: Unit: mm[inch] Wire range: 24~12AWG Tightening torque: Max 0.4N·m General tolerances: ±1.00[±0.039] The layout of the device is for reference only, please refer to the actual product

Note:

- 1. For additional information on Product Packaging please refer to <u>www.mornsun-power.com</u>. Packaging bag number: 58220072;
- 2. Unless otherwise specified, parameters in this datasheet were measured under the conditions of Ta=25°C, humidity<75% with nominal input voltage and rated output load;
- 3. All index testing methods in this datasheet are based on our company corporate standards;
- 4. We can provide product customization service, please contact our technicians directly for specific information;
- 5. Products are related to laws and regulations: see "Features" and "EMC";
- 6. Our products shall be classified according to ISO14001 and related environmental laws and regulations, and shall be handled by qualified units.

Mornsun Guangzhou Science & Technology Co., Ltd.

Address: No. 5, Kehui St. 1, Kehui Development Center, Science Ave., Guangzhou Science City, Huangpu District, Guangzhou, P. R. ChinaTel: 86-20-38601850Fax: 86-20-38601272E-mail: info@mornsun.cnwww.mornsun-power.com



MORNSUN Guangzhou Science & Technology Co., Ltd.