MU050I150BQI20

Features

- 2 LED channels,100% dimming Output Current can be set to from 200mA to 1500mA
- Soft light Dimming Range 0.1%~100%
 For linear dimming curve, the minimum dimming level is 0.1%
 For logarithmic dimming curve, the minimum dimming level is 0.1%
- Support DALI Dimming
- The group count of DALI address of the device is 2. 2 channels, each channel is independent
- Dim-to-off with Standby Power<0.3 W
- Constant Power Maximum is 50W
- Protection: OTP, SCP, NLP,OPP
- Mode of wiring: Single-ended wiring
- UL Class 2,IP20
- 5-year warranty



130 × 76 × 30mm

Electrical Specifications

Rated input voltage range	100-277 VAC			
Maximum input voltage range	90-305 VAC			
Input voltage frequency	50 / 60 Hz			
Leakage current	<750uA			
Output voltage range	8 - 50 VDC			
Output current	200-1500mA			
Maxium input power	<70W			
Effiency typical value (230V,50Hz,full loaded 1)	88 - 90 %			
Power factor (230V,50Hz,full loaded 1)	>0.95			
Stand-by power consumption 2	<0.3W			
THD(230V,50HZ,full loaded 1)	<20%			
Start-up time (230V,50Hz,full loaded)	<0.5\$			
Start-up time (120V,50Hz,full loaded)	<18			
The maximum setup current precision	± 5%			
Input inrush current	<15A			
Dimming range	0.1 -100%			
Withstand Voltage I/P-O/P	3750 V			
Withstand Voltage I/P-FG	1875 V			
Withstand Voltage O/P-FG	500V			
Surge L/N-earth, L-N	2KV,1KV			
Operating Temp., Humidity	-25℃~+49℃,20%~95%RH			
Storage Temp., Humidity	-40℃~+85℃,10%~95%RH			
Lifetime	≥50000hours@Tc=72°C at 120VAC input,100% load			
Weight	360g			
Reference dimension	130 × 76 × 30 mm			

Model Specifications

Туре	Output Current	Output Voltage	Output Power	Input Power (230V,50Hz)	Efficiency	Case Temperature	Ambient Temperature
MU050l150BQl20	1000 mA	50 V	50.00 W	56.20 W	89.0%	84℃	-25 - 49℃
	1050 mA	48 V	50.40 W	56.80 W	88.7%	84℃	-25 - 49℃
	1100 mA	45 V	49.50 W	56.30 W	87.9%	84℃	-25 - 49℃
	1150 mA	43 V	49.45 W	56.30 W	87.8%	84℃	-25 - 49℃
	1200 mA	42 V	50.40 W	57.20 W	88.1%	84℃	-25 - 49℃
	1250 mA	40 V	50.00 W	57.00 W	87.7%	84℃	-25 - 49℃
	1300 mA	38 V	49.40 W	56.40 W	87.6%	84℃	-25 - 49℃
	1350 mA	37 V	50.00 W	57.00 W	87.7%	84℃	-25 - 49℃
	1400 mA	36 V	50.40 W	57.50 W	87.7%	84℃	-25 - 49℃
	1450 mA	34 V	49.30 W	56.50 W	87.3%	84℃	-25 - 49℃
	1500 mA	33 V	49.50 W	56.80 W	87.2%	84℃	-25 - 49℃

^{*1:} Load:50V*1A

^{*2:} Stand-by power consumption 110V<50mW, 230V<200mW

Safety & EMC Compliance

CUL	UL8750, UL1310, CAN/CSA-C22.2 No.223-M91			
CE	EN 61347-1, EN61347-2-13			
Conducted Emissions	FCC Part15 Class B / EN55015			
Radiated Emissions	FCC Part15 Class B / EN55015			
Harmonic Current Emissions	EN61000-3-2			
Voltage Fluctuations and Flicker	EN61000-3-3			
Electrostatic Discharge	EN61000-4-2			
RFE Field Susceptibility	EN61000-4-3			
Electrical Fast Transient	EN61000-4-4			
Conducted Radio Frequency	EN61000-4-6			
Power Frequency Magnetic Field Test	EN61000-4-8			
Voltage Dips	EN61000-4-11			
Electromagnetic Immunity	EN61547			

Function Description

DALI Standards

Comply with IEC62386-102(2.0), IEC62386-207. The group count of DALI address of the device is 2.

SwitchDIM (with memory function)---push dimmina

SwitchDIM means that you can use two lines to connect L and N to DA+ and DA- respectively, and add a switch in series to either of the two lines to complete the function of ON/OFF and dimming. Short press(<0.6s) can turn on/off the driver, and long press can adjust the dimming level. When several drivers are connected together and controlled by one switch, press the switch for 10s, all the drivers are dimmed to 50% at the same time.

· MCS technology

Connect Smartkey to the driver through MCS(Multifunctional Configuration Settings) ports. With MOONS' Configurator software, you can set the MAX current of the driver(each step is 1 mA), dimming curve type, group count of DALI address etc. Please refer to specification of Smartkey to get specific information.

• Temperature Detection

In order to protect the LED, the temperature of LED is detected by a NTC. When the temperature exceeds the point which can be set by Smartkey, the output current can be decreased automatically, but not less than 25%.

· Constant Output Power

The driver can satisfy the curve of constant output power within a large range of output current and voltage.

• Protection

Thermal Protection

When the temperature of the inside PCB exceeds 110 $^{\circ}$ C, output current will be decreased to 50%. And it can not recover until the temperature drops to 70 $^{\circ}$ C.

Short-circuit Protection

Once the output short-circuits, the output will be cut off automatically. Then the driver will try to restart every 4s. No-load Protection

The driver operating with no load will not be damaged, and it will try to restart every 4s. So the driver supports hot plug in.

Over-Power Protection

If the total power exceeds 60W, the output current of each channel will decrease to 50%, and then the maximum output power is increased to 50W gradually.

• DALI Signal Abnormality

If the signal of DALI is abnormal, including open-circuit and short-circuit, the output will recover to the preset maxium value.

Online Update

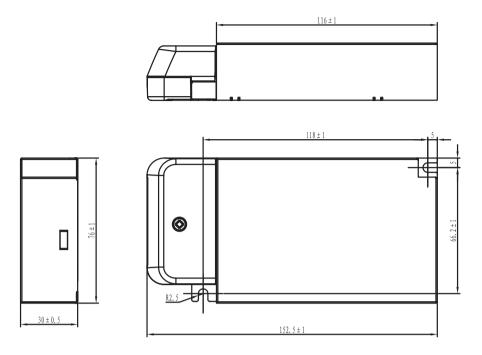
Use smart key to connect PC and the driver to update the firmware.

Please refer to the specification of Smart key.

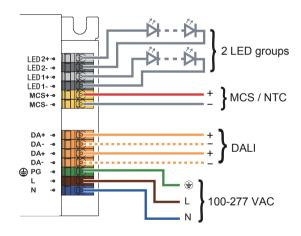
· Daisy-Chain

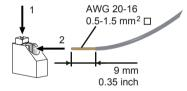
DALI dimming ports has 2 groups of DA+ and DA-, which support daisy-chain.

Mechanical Outline (unit: mm)



Ports





Solid or stranded copper wires only.

Test curve

