

Product: GDME 2011 black

518

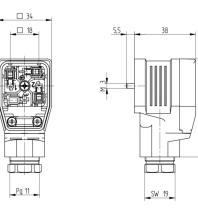


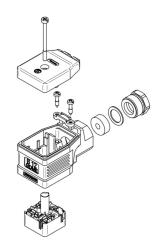
GDME Heavy Duty DIN Standard Field Attachable Connector: Form A, 3-pin (2+1PE; PE across cable outlet), black housing with transparent cover, screw type, PG11; without circuitry, 230 V DC / 400 V AC AC/DC, 16 A

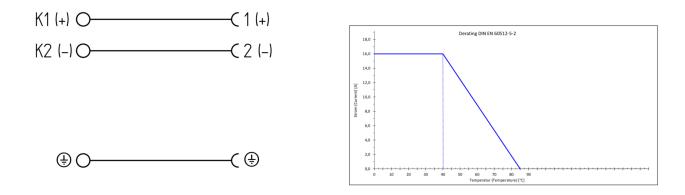
Product Description

GDME Heavy Duty DIN Standard Field Attachable Connector: Form A, 3-pin (2+1PE; PE across cable outlet), black housing with transparent cover, screw type, PG11; without circuitry, 230 V DC / 400 V AC AC/DC, 16 A

Technical Drawing







Technical Specifications

Technical Data

Product Family:	Valve Connectors
Product Sub Family:	GDME Heavy Duty
Brand:	Hirschmann
Connector Type:	Field attachable
Type of Contact / Gender:	Female

Rated Impulse Voltage:4.0 kVOperating Voltage:230 V DC / 400 V ACRated Current*:16 AContact Resistance:> 10 mOhmInsulation Resistance:> 10^9 OhmMating Cycles:< 50Type of Connection:ScrewCable Gland:PG11Conductor Cross Section:0.25 - 1.5 mm²Strain-Relief:BracketSuitable Cables:Ø 4.5 - 11 mm	Connector Design:	Angled
Shielding:UnshieldedAttachment Type:Central ScrewRated Impulse Voltage:4.0 kVOperating Voltage:230 V DC / 400 V ACRated Current*:16 AContact Resistance:> 10 mOhmInsulation Resistance:> 10 ° 9 OhmMating Cycles:5 50Type of Connection:ScrewCable Gland:PG11Conductor Cross Section:0.25 - 1.5 mm²Strain-Relief:BracketSuitable Cables:04.5 - 11 mmAmbient Temperature (Operations*:25 °C - +80 °CProtection Degree / IP Rating**:IP65Design Standard:DIN EN 175301-803-A, ISO 4400Pollution DegreeJin EN 60664-1 (VDE 0110-1)Charace / Creepage Distance:IDI NEN 005001); VDE 0110-1	Number of Pins:	2+PE (PE across cable outlet)
Attachment Type:Central ScrewRated Impulse Voltage:4.0 kVOperating Voltage:230 V DC / 400 V ACRated Current*:16 AContact Resistance:> 10 ° D MInsulation Resistance:> 10 ° 9 OhmMating Cycles:< 50	Coding:	A
Rated Impulse Voltage:4.0 kVOperating Voltage:230 V DC / 400 V ACRated Current*:16 AContact Resistance:> 10 mOhmInsulation Resistance:> 10 °9 OhmMating Cycles:< 50	Shielding:	Unshielded
Operating Voltage:230 V DC / 400 V ACRated Current*:16 AContact Resistance:< 10 mOhm	Attachment Type:	Central Screw
Rated Current*:16 AContact Resistance:< 10 mOhm	Rated Impulse Voltage:	4.0 kV
Contact Resistance: < 10 mOhm	Operating Voltage:	230 V DC / 400 V AC
Insulation Resistance: > 10°9 Ohm Mating Cycles: < 50	Rated Current*:	16 A
Mating Cycles: ≤ 50 Type of Connection: Screw Cable Gland: PG11 Conductor Cross Section: 0.25 - 1.5 mm² Strain-Relief: Bracket Suitable Cables: Ø 4.5 - 11 mm Ambient Temperature (Operation)*: -25 °C - +80 °C Protection Degree / IP Rating**: IP65 Design Standard: DIN EN 175301-803-A, ISO 4400 Pollution Degree: 3 acc. to DIN EN 60664-1 (VDE 0110-1)	Contact Resistance:	≤ 10 mOhm
Type of Connection:ScrewCable Gland:PG11Conductor Cross Section:0.25 - 1.5 mm²Strain-Relief:BracketSuitable Cables:Ø 4.5 - 11 mmAmbient Temperature (Operation)*:-25 °C - +80 °CProtection Degree / IP Rating**:IP65Design Standard:DIN EN 175301-803-A, ISO 4400Pollution Degree:3 acc. to DIN EN 60664-1 (VDE 0110-1)Clearance / Creepage Distance:DIN EN 60664-1 (2008/01); VDE 0110-1	Insulation Resistance:	> 10^9 Ohm
Cable Gland: PG11 Conductor Cross Section: 0.25 - 1.5 mm² Strain-Relief: Bracket Suitable Cables: Ø.4.5 - 11 mm Ambient Temperature (Operation)*: -25 °C - +80 °C Protection Degree / IP Rating**: IP65 Design Standard: DIN EN 175301-803-A, ISO 4400 Pollution Degree: 3 acc. to DIN EN 60664-1 (VDE 0110-1) Cearance / Creepage Distance: DIN EN 60664-1 (2008/01); VDE 0110-1	Mating Cycles:	≤ 50
Conductor Cross Section: 0.25 - 1.5 mm² Strain-Relief: Bracket Suitable Cables: Ø 4.5 - 11 mm Ambient Temperature (Operation)*: -25 °C - +80 °C Protection Degree / IP Rating**: IP65 Design Standard: DIN EN 175301-803-A, ISO 4400 Pollution Degree: 3 acc. to DIN EN 60664-1 (VDE 0110-1) Character / Creepage Distance: DIN EN 60664-1 (2008/01); VDE 0110-1	Type of Connection:	Screw
Strain-Relief: Bracket Suitable Cables: Ø 4.5 - 11 mm Ambient Temperature (Operation)*: -25 °C - +80 °C Protection Degree / IP Rating**: IP65 Design Standard: DIN EN 175301-803-A, ISO 4400 Pollution Degree: 3 acc. to DIN EN 60664-1 (VDE 0110-1) Clearance / Creepage Distance: DIN EN 60664-1 (2008/01); VDE 0110-1	Cable Gland:	PG11
Suitable Cables: Ø 4.5 - 11 mm Ambient Temperature (Operation)*: -25 °C - +80 °C Protection Degree / IP Rating**: IP65 Design Standard: DIN EN 175301-803-A, ISO 4400 Pollution Degree: 3 acc. to DIN EN 60664-1 (VDE 0110-1) Clearance / Creepage Distance: DIN EN 60664-1 (2008/01); VDE 0110-1	Conductor Cross Section:	0.25 - 1.5 mm²
Ambient Temperature (Operation)*: -25 °C - +80 °C Protection Degree / IP Rating**: IP65 Design Standard: DIN EN 175301-803-A, ISO 4400 Pollution Degree: 3 acc. to DIN EN 60664-1 (VDE 0110-1) Clearance / Creepage Distance: DIN EN 60664-1 (2008/01); VDE 0110-1	Strain-Relief:	Bracket
Protection Degree / IP Rating**: IP65 Design Standard: DIN EN 175301-803-A, ISO 4400 Pollution Degree: 3 acc. to DIN EN 60664-1 (VDE 0110-1) Clearance / Creepage Distance: DIN EN 60664-1 (2008/01); VDE 0110-1	Suitable Cables:	Ø 4.5 - 11 mm
Design Standard: DIN EN 175301-803-A, ISO 4400 Pollution Degree: 3 acc. to DIN EN 60664-1 (VDE 0110-1) Clearance / Creepage Distance: DIN EN 60664-1 (2008/01); VDE 0110-1	Ambient Temperature (Operation)*:	-25 °C - +80 °C
Pollution Degree: 3 acc. to DIN EN 60664-1 (VDE 0110-1) Clearance / Creepage Distance: DIN EN 60664-1 (2008/01); VDE 0110-1	Protection Degree / IP Rating**:	IP65
Clearance / Creepage Distance: DIN EN 60664-1 (2008/01); VDE 0110-1	Design Standard:	DIN EN 175301-803-A, ISO 4400
	Pollution Degree:	3 acc. to DIN EN 60664-1 (VDE 0110-1)
Overvoltage Category: III acc. to DIN EN 60664-1 (VDE 0110-1)	Clearance / Creepage Distance:	DIN EN 60664-1 (2008/01); VDE 0110-1
	Overvoltage Category:	III acc. to DIN EN 60664-1 (VDE 0110-1)

Materials

Contact Base Material:	CuZn
Contact Plating:	Cu/Sn
Contact Bearer Material:	PA GF
Contact Bearer Color:	black
Flammability Class (Contact Bearer):	UL 94 V-0
Housing Material:	PA GF
Housing Color:	Black housing with transparent cover
Flammability Class (Housing):	UL 94 V-0
Cable Gland Material:	PA GF
Cable Gland Gasket:	NBR
Cable Gland Color:	Black
Strain-Relief Material:	PA GF
Attachment Material:	Steel, Philips combi slot
Cover Material:	PA GF
Flammability Class (Cover):	UL 94 HB
Gasket Material:	Sold separately

Additional Technical Data

Fastening Torque (Contact Screw):	M3: (25-30) Ncm
Fastening Torque (Cable Gland):	(150-200) Ncm
Fastening torque (strain relief screw):	(50-60) Ncm
Fastening Torque (Attachment):	(50-60) Ncm

Approvals

VDE:	yes
SEV:	yes

Safety & Environmental Compliance

RoHS Compliant:	yes
Notes	
Note Derating:	Notice derating
Protection Degree / IP Rating Note:	** only if mounted and locked in combination with Hirschmann / Lumberg Automation connector.

Variants

Item #Item Description933029100GDME 2011 black

© 2025 Belden, Inc

All Rights Reserved.

Although Belden makes every reasonable effort to ensure their accuracy at the time of this publication, information and specifications described here in are subject to error or omission and to change without notice, and the listing of such information and specifications does not ensure product availability.

Belden provides the information and specifications herein on an "ASIS" basis, with no representations or warranties, whether express, statutory or implied. In no event will Belden be liable for any damages (including consequential, indirect, incidental, special, punitive, or exemplary damages) whatsoever, even if Belden has been advised of the possibility of such damages, whether in an action under contract, negligence or any other theory, arising out of or in connection with the use, or inability to use, the information or specifications described herein.

All sales of Belden products are subject to Belden's standard terms and conditions of sale.

Belden believes this product to be in compliance with all applicable environmental programs as listed in the data sheet. The information provided is correct to the best of Belden's knowledge, information and belief at the date of its publication. This information is designed only as a general guide for the safe handling, storage, and any other operation of the product itself or the one that it becomes a part of. The Product Disclosure is not to be considered a warranty or quality specification. Regulatory information is for guidance purposes only. Product users are responsible for determining the applicability of legislation and regulators based on their individual usage of the product.