Honeywell

Interactive Catalog Replaces Catalog Pages

Honeywell Sensing and Control has replaced the PDF product catalog with the new Interactive Catalog. The Interactive Catalog is a power search tool that makes it easier to find product information. It includes more installation, application, and technical information than ever before.



Click this icon to try the new Interactive Catalog.

Sensing and Control

Honeywell Inc.

11 West Spring Street

Freeport, Illinois 61032

Miniature Signal Conditioned

Pressure Sensors





- Smallest amplified sensor package
- Minimal PCB space
- Fully signal conditioned
- Operating temperature range from -45° to +125°C
- Silicon piezoresistive technology
- Monolithic design
- 6 Pin DIP package
- Port designed for O-ring interface
- Excellent media compatibility
- Accuracy of 0.2%

PERFORMANCE CHARACTERISTICS

		1	1	1	1			
Pressure R	lange	±50 mm Hg	0-15 psi	0-100 psi	0-150 psi	0-250 psi		
Overpressi	ure, max.	±170 mm Hg	45 psi	200 psi	300 psi	500 psi		
Supply Vol	Supply Voltage 5 VDC ±0.25							
Supply Cu	rrent		1	0 mA max.				
Output Sou	urce Current		0	.5 mA max.				
Output Sin	k Current		1.0 mA max.					
Operating '	Temperature		-45° to +12	25°C (−49° to	+257°F)			
Storage Te	emperature		−55° to +12	25°C (−67° to	+257°F)			
Hysteresis	& Repeatability		0.15	5% Span, Typ).			
Ratiometric 5.25 Suppl	city (at 4.75 to y Voltage)		±0.2	5% Span, Ty	rp.			
Output Loa	utput Load Capacitance 0.05 microtarads, max.							
Full Scale								
	_50 mm Hg 0.50 VDC Typ.							
	+50 mm Hg		4.5	50 VDC Typ.				
	All other pressu	ure ranges	4.5	50 VDC Typ.				
Media Compatibil	lity	P1 port	DRY GASES epoxy based		a must be co	mpatible with		
		P2 port			le with glass, Ni plating or S			



40PC SERIES ORDER GUIDE

Catalog Listing	Pressure Range psi	Pressure Type	Lead Style
40PC001B1A	±50 mm Hg	Bi-directional	1-unformed
40PC001B2A	±50 mm Hg	Bi-directional	2-formed away from port
40PC001B3A	±50 mm Hg	Bi-directional	3-formed towards port
40PC015G1A	0-15	Gage	1-unformed
40PC015G2A	0-15	Gage	2-formed away from port
40PC015G3A	0-15	Gage	3-formed towards port
40PC100G1A	0-100	Gage	1-unformed
40PC100G2A	0-100	Gage	2-formed away from port
40PC100G3A	0-100	Gage	3-formed towards port
40PC150G1A	0-150	Gage	1-unformed
40PC150G2A	0-150	Gage	2-formed away from port
40PC150G3A	0-150	Gage	3-formed towards port
40PC250G1A	0-250	Gage	1-unformed
40PC250G2A	0-250	Gage	2-formed away from port
40PC250G3A	0-250	Gage	3-formed towards port

Note: For tubing and O-Ring interface recommendations, see the 40PC Application Note in the Reference Section.

Miniature Signal Conditioned

OUTPUT PERFORMANCE CHARACTERISTICS @ 25°C, 5VDC (unless otherwise noted)

Pressure Range	Null (VDC)	Span (VDC)	Sensitivity, Typ.	Linearity, B.F.S.L. (% Span) Max.		Null Shift (% Span) Max.	Span Shlft (% Span) Max.	Combined Null and Span Shift (% Span) Max.
±50 mm Hg	2.50 ± 0.050	4.00 Typ.	40.0 mV/mm Hg	0.80	+25° to +50°C	±1.50	±1.50	_
					+25° to 0°C	±1.50	±1.50	_
					+25° to −18°C	±2.00	±0.75	±2.00
					+25° to +63°C	±2.00	±0.75	±2.00
0 to 15 psi	0.50 ± 0.11	4.00 ± 0.11	266.6 mV/psi	0.20	+25° to -45°C	±2.75	±1.00	±3.00
					+25° to +85°C	±2.75	±1.00	±3.00
					+25° to +125°C	_	_	_
					+25° to -18°C	±1.25	±0.75	±1.50
					+25° to +63°C	±1.25	±0.75	±1.50
0 to 100 psi	0.50 ± 0.04	4.00 ± 0.09	40.0 mV/psi	0.10	+25° to -45°C	±2.00	±1.00	±2.50
					+25° to +85°C	±2.00	±1.00	±2.50
					+25° to +125°C	±3.00	±2.00	±3.00
					+25° to -18°C	±0.75	±0.75	±0.75
					+25° to +63°C	±0.75	±0.75	±0.75
0 to 150 psi	0.50 ± 0.04	4.00 ± 0.07	26.6 mV/psi	0.10	+25° to -45°C	±1.00	±1.00	±1.00
					+25° to +85°C	±1.00	±1.00	±1.00
					+25° to +125°C	±1.50	±1.50	±1.50
-					+25° to -18°C	±0.75	±0.75	±0.75
					+25° to +63°C	±0.75	±0.75	±0.75
0 to 250 psi	0.50 ± 0.04	4.00 ± 0.07	16.0 mV/psi	0.10	+25° to -45°C	±1.00	±1.00	±1.00
					+25° to +85°C	±1.00	±1.00	±1.00
					+25° to +125°C	±2.00	±2.00	±3.00

PERFORMANCE SPECIFICATIONS, TEMPERATURE/ACCURACY

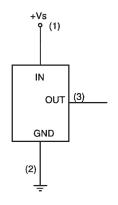
Temperature Range	Total Accuracy (% Span) Max.						
	0 to 15 psi	0 to 100 psi	0 to 150 psi	0 to 250 psi			
25°C	±0.4 (RSS)	±0.2 (RSS)	±0.2 (RSS)	±0.2 (RSS)			
-18° to +63°C	±4.0	±2.5	±2.0	±2.0			
-45° to +85°C	±4.0	±2.5	±2.0	±2.0			
-45° to +125°C		±3.0	±2.5	±3.0			

Note 1: Accuracy at 25°C is defined as RSS error for linearity, hysteresis, and repeatability.

Note 2: Total accuracy is the maximum deviation from the 25°C reference transfer function at any pressure or temperature over the specified ranges. This calculation includes null, span, linearity, hysteresis, repeatability, null shift, and span shift.

Miniature Signal Conditioned

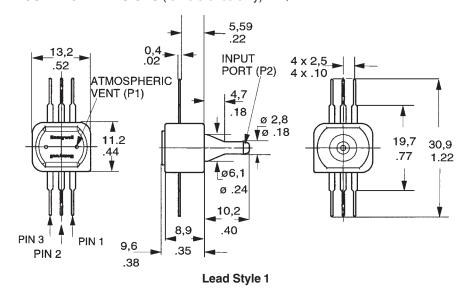
ELECTRICAL CONNECTION



NOTES:

- 1. Square corner marks pin 1 (Vs).
- 2. Output is short circuit protected.

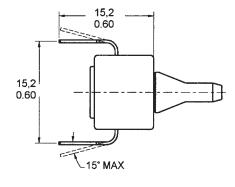
MOUNTING DIMENSIONS (for reference only) mm/ln.



NOTE:

P1 - DRY GASES ONLY: Media must be compatible with epoxy based adhesive. P2 - Media must be compatible with glass, silicon, stainless steel, invar, Sn/Ni plating or Sn/Ag solder.

Lead Style 2



Lead Style 3

