



32W Output Current Selectable Driver

Features

- · For LED Indoor Office & Retail Application
- · Output Current Selectable by DIP Switches
- · Wide Input Range for Worldwide use (up to 305Vac)
- · Suitable to Dry, Damp Location
- · 1-10V Dimming Function
- · High Reliability & Long Life 50,000hrs
- · Constant Current Design/ Low Inrush Current/ Low Ripple Current
- · Low Energy Comsumption at Standby
- · Protections: Short Circuit/ Over Voltage/ Over Temperature
- · Class 2 Power Unit
- · Safety: Meet IEC61347-2-13, UL8750, EMI EN55015











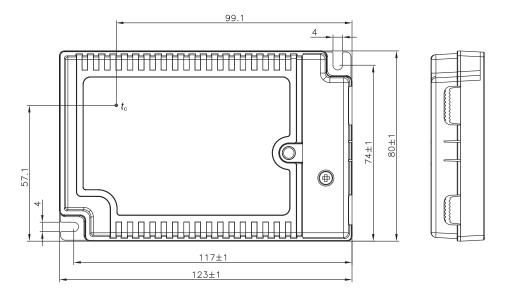
Model Name		FSP32-SZAC-W					
Output	Rated Power	15.75W	22.5W	31.5W	32W	31.45W	32W
	Output Voltage	20-45V	20-45V	20-45V	20-40V	20-37V	20-32V
	Rated Current	350mA	500mA	700mA	800mA	850mA	1000mA
	Output Current Accuracy	±5%	±5%	±5%	±5%	±5%	±5%
	Output Ripple Current (typ.)[2]	±5%	±5%	±5%	±5%	±5%	±5%
	Line Regulation	±3%	±3%	±3%	±5%	±5%	±5%
	Turn On Delay Time,Rise time	≤600ms max ;≤80ms max					
Input	Input Voltage/ Frequency[3]	108~305Vac/ 47~63Hz (Please refer to Stactic Curve)					
	Power Factor (typ.)	PF≧0.95/120Vac, PF≧0.92/230Vac, PF≧0.9/277Vac at full load(32W max.)					
	Efficiency (max.)	80%	83%	86%	86%	86%	86%
	Total Harmonic Distortion	THD <20% (32W max.)					
	AC Current (typ.)	≦0.35A /120Vac ; ≦0.2A /230Vac ; ≦0.18A /277Vac					
	Inrush Current (typ.)	≦10A at 230Vac, 25°C cold start					
	Leakage Current	≤0.5mA/240Vac					
Environment	Operating Temperature	-30°C~+50°C -30°C~+45°C -30°C					-30°C~+40°C
	Operating Humidity	20~90% RH non-condensing					
	Storage Temperature, Humidity	-40°C~+85°C, 10%~95%RH					
	Vibration	0.02g²/Hz at 5 Hz sloping to 0.04g²/Hz at 20 Hz, and maintaining 0.04g²/Hz from 20 Hz to 500 Hz at a constant acceleration of 4.43G for 30 minutes per axis for all three axes					
Protection	Over Voltage Protection	<70V					
		Protection type: Recovers automatically after fault condition is removed					
	Short Circuit Protection	Recovers automatically after fault condition is removed					
	Over Temperature Protection	Recovers automatically after fault condition is removed					
Safety & EMC	Safety Standards	Design Refer to UL8750, CSA-C22.2 No. 250.13, EN61347-1, EN61347-2-13					
	EMC Standard	Compliant with EN55015/CISPR22 CLASS B, Compliant with EN61000-3-2 Class C , EN61000-3-3					
	Surge Protection	Differential Mode: 2KV					
	Withstand Voltage (Hipot)	I/P-O/P 3000Vac					
Others	Isolation Resistance	I/P-CASE ,O/P-CASE: 25M ohm @ 500Vdc/ 25°C					
	Life Time [5]	50,000 hours at Tcase of ≤ 45°C					
	MTBF	200,000 hours, MIL-HDBK-217F(25°C)					
	Dimension (LxWxH)	123 x 80 x 22.5 mm					
	Net Weight / Packing	185g; 40 pcs / box					

- 1. All data NOT specially mentioned are measured at 230Vac/ 50Hz input, full load and 25°C of ambient temperature
- 2. The ripple current must be measured under the condition of AC coupling & 20MHz bandwidth. (Rated input and rated output) 3. Derating may be needed under low input voltages. Please check the static characteristics for more details
- Measured at rated output voltage.
- 5. Measured at 230Vac/50Hz input, rated load.
- 6. The power supply is considered as a component that will be operated in combination with final equipment. Since EMC performance will be affected by the complete installation, the final equipment manufacturers must re-qualify EMC Directive on the complete installation again.

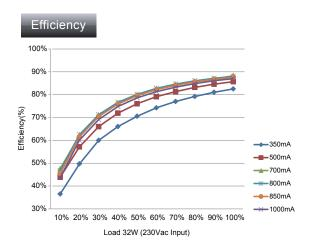


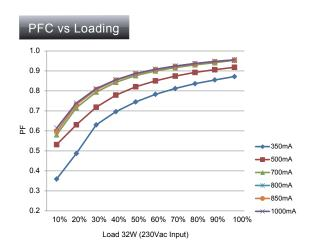
Unit: mm

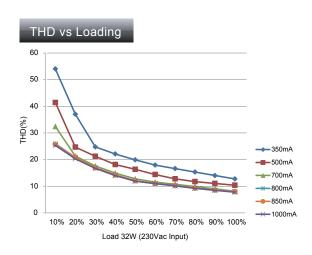












FSP TECHNOLOGY INC.

www.fsp-group.com / sales@fsp-group.com.tw NO.22,Jianguo E. Rd., Taoyuan City, Taiwan, R.O.C. TEL: +886-3-375-9888 / FAX: +886-3-375-6966