Miniature D Shape Reed Sensor





Additional Information







Resources

Accessories

Samples

Agency Approvals

Agency	Agency File Number
c 91 ° _{11S}	E61760

Note: Contact Littelfuse for specific agency approval ratings

Description

The 59001 Reed Sensor is a miniature D shaped cylindrical reed sensor, 13.5mm x 5.0 mm x 4.6 mm (0.591" x 0.197" x 0.181") with a normally open contact. It is capable of switching up to 120 Vac / 170 Vdc at 10 W. The 59001 Reed Sensor is available with a range of sensitivity and cable length options. It is well suited for use in a wide range of industrial, appliances, or IoT proximity sensing applications. It functions best with the 57022 actuator.

Note: The 57022 Actuator is sold separately.

Features and Benefits

- Miniature D shaped cylindrical reed sensor, 13.5 mm x
 5.0 mm x 4.6 mm (0.591" x 0.197" x 0.181") with a normally open contact
- Non-contact switching solution for wet and harsh environments
- No leakage current in 'open' state-ideal for batterypowered IoT applications
- Helps implement efficient proximity/access and energy management systems
- Compact size, easy installation and effective concealment in many applications

- Hermetically sealed
- IP67 rated
- UL and REACH compliant
- Can operate through non-ferrous materials (for example, wood, plastic, or aluminum)
- Available in select sensitivities (operating distances)
- Standard cable configurations; customization options available
- UL Recognized per UL 508 and CSA C22.2 No. 14

Applications

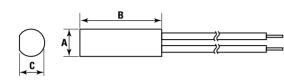
- Security and access control
- Factory automation
- Process equipment
- Major appliances
- Small appliances
- Proximity and limit sensing



Miniature D Shape Reed Sensor

Dimensions (Dimensions in mm (inch))

Package Dimensions (Dimensions in mm (inch))



Product	A Nom. mm (in)	B Nom. mm (in)	C Nom. mm (in)
57022 Actuator	5.80 +/- 0.10 [0.228 +/- 0.004]	25.40+/- 0.20 [1 +/- 0.008]	Full Round
59001 Sensor	5.00 +/- 0.10 [0.197 +/- 0.004]	13.50+/- 0.20 [0.531 +/- 0.008]	4.60 +/- 0.1 [0.181 +/- 0.004]

Material Specifications

Product	Housing Material	Color	Sealing Component
57022 Actuator	Polymer UL V0	Black	Epoxy
59001 Sensor	Polymer UL V0	Black	Ероху

Electrical Ratings

	Normally Open		
Switch Type	Туре		
Contact Rating ¹		VA/Watt - max.	10
Voltage ⁴	Switching ² Breakdown ³	Vdc - max. Vac - max. Vdc - min.	170 120 175
Current ⁴	Switching ² Carry	Adc - max. Aac - max. Adc - max.	0.25 0.18 0.5
Resistance ⁵	Contact, Initial Insulation	Ω - max. Ω - min.	0.2 10 ¹¹
Capacitance	Contact	pF - typ.	0.3
Temperature	Operating	°C	-40 to +105

Product Characteristics				
Operate Time ⁶		ms - max.	0.5	
Release Time ⁶		ms - max.	0.2	
Shock 7	11 ms ½ sine	G - max.	100	
Vibration ⁷	50–2000 Hz	G - max.	30	

Notes:

- Contact Rating Product of the switching voltage and current should never exceed the wattage rating.
 Contact Littelfuse for additional load/life information.
- 2. When switching inductive and/or capacitive loads, the effects of transient voltages and/or currents should be considered. Refer to Application Notes AN108A and AN107 for details.
- 3. Breakdown Voltage per MIL-STD-202, Method 301. Leakage current is less than 0.1mA for 60 seconds.
- 4. Electrical Load Life Expectancy Contact Littelfuse with voltage, and current values, along with type of load.
- 5. This resistance value is for 300 mm wire length. Resistance changes when wire lengthens.
- 6. Operate (including bounce)/Release Time per diode suppressed coil (Coil).
- 7. Shock and Vibration per EIA/NARM RS-421-A and MIL-STD-202.

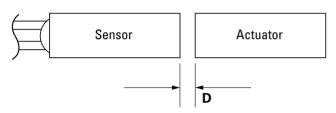


Miniature D Shape Reed Sensor

Sensitivity Options (Using 57022 Actuator)

Select	Option	s				Т	
Switch	h Type	Pull-In AT Range	Activation Distance (mm)	Deactivation Distance (mm)	Pull-In AT Range	Activation Distance (mm)	Deactivation Distance (mm)
1	Normally Open	6-10	5-11	6-13	10-15	4-10	5-12

- Measurements are from 57020 Nominal Actuator
 Pull-In AT Range: These AT values are the bare reed switch AT before modification
- 3. Not recommended to be mounted within/near ferrous materials if doing so these activatin & deactivation distances will decrease significantly



SCHEMATIC	SWITCH TYPE
BLACK	1
BLACK	

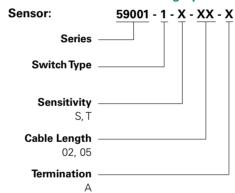
Cable Length Specification

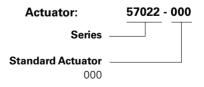
Cable Type: 24 AWG 7/32 PVC 105°C UL1430/UL1569		
Options Cable Length mm [inch]		
02	300 +/- 10.00 [11.81 +/- 0.394]	
05	1000 +/- 10.00 [39.37 +/- 0.394]	

Termination Specification

Termination Options				
Select Option Description (Two-wire versions illustrated)				
А	Tinned leads (6.4±0.76) mm			

Part Numbering System





Note: The 57022 Actuator is sold separately.

Packaging

Packaging Option	Packaging Specification	Quantity	Quantity & Packaging Code	Taping Width
Bulk	Bulk	500	N/A	N/A

Disclaimer Notice - Information furnished is believed to be accurate and reliable. However, users should independently evaluate the suitability of and test each product selected for their own applications. Littelfuse products are not designed for, and may not be used in, all applications. Read complete Disclaimer Notice at https://www.littelfuse.com/disclaimer-electronics.

