



Figure 1. Physical Photos of ALRS24V8R4AT

#### **FEATURES**

- Input Voltage Range: 90V ~ 264VAC
- Maximum Output Current: 8.4A
- High Efficiency: 83%@230VAC
- AC Input Voltage Range Selectable by Switch
- Withstand 300VAC Surge Input for 5S
- Protections: Short Circuit/Overcurrent /Overvoltage/Over Temperature
- Forced Air Cooling
- Built-in Cooling Fan
- On-Off Control
- 1U Low Profile
- Withstand 5G Vibration Test
- Wide Operating Temperature Range: −10°C ~ 60°C
- Protection Level: IP20
- PFC Function: NO

### **APPLICATIONS**

The 200W single output switching power supply can be used in various applications that require a stable and efficient power supply. Here are some common applications:

- 1. Industrial automation equipment: Switching power supplies are commonly used in industrial automation equipment such as motor controllers, programmable logic controllers (PLCs), and robotic systems.
- 2. LED lighting: LED lighting requires a constant and stable power supply to function effectively. A 200W single output switching power supply can provide the necessary power to run LED lighting systems.
- 3. Telecom and networking equipment: Switching power supplies are widely used in telecom and networking equipment such as routers, switches, and modems.
- 4. Audio and video equipment: High-end audio and video equipment such as amplifiers, mixers, and video monitors require a stable power supply to ensure optimal performance.
- 5. Medical equipment: Medical equipment such as ultrasound machines, X-ray machines, and CT scanners require a reliable and stable power supply to ensure accurate readings and diagnoses.
- 6. Gaming systems: High-end gaming systems require a high-power output to run efficiently. A 200W single output switching power supply can provide the necessary power to run gaming systems.
- 7. Mining equipment: Cryptocurrency mining equipment requires a stable and efficient power supply to run continuously. A 200W single output switching power supply can be used to power mining equipment such as ASIC miners.

Overall, this 200W single output switching power supply is a versatile power supply that can be used in a wide range of applications that require a stable and efficient power supply.





**Table 1. Pin Names and Functions** 

No.	Name	Description Type		
1	L	Line terminal: AC Input Voltage	Power input	
2	N	Neutral terminal: AC Input Voltage	Power input	
3	FG	Power Ground	Ground for power supply	
4, 5	V-	Negative DC Output Voltage	Power output	
6, 7	V+	Positive DC Output Voltage	Power output	
ADJ	ADJ	Adjust the Output Voltage	Analog input	

#### **DESCRIPTION AND SPECIFICATIONS**

ALRS24V8R4AT is a highly efficient 200W single-output enclosed power supply with a 42mm low profile design. Equipped with a built-in long-life fan, this power supply can operate effectively at full load under temperatures ranging from -10°C to 60°C.

Not only does it offer high efficiency at over 83%, but it also comes with complete protection functions and 5G antivibration capability, ensuring reliability and safety in industrial applications. Moreover, it complies with international safety regulations, making it a top choice for a wide range of industrial applications.

Overall, the ALRS24V8R4AT power supply offers an ideal solution for industries seeking a compact, durable, and high-performance power supply that can operate in extreme conditions with complete safety and reliability.

**Table 1. Specifications** 

INPUT								
Parameter	Symbol	Test Conditions	Min.	Тур.	Max.	Unit/Note		
Input Voltage	VIN		90		264	VAC		
Input Voltage Accuracy				±1%				
Input Current	IIN	V <sub>IN</sub> =100V		2.35		А		
Input Current	IIN	V <sub>IN</sub> =264V		1.5		Α		
Leakage Current		V <sub>IN</sub> =260V			0.5	mA		
In what Command		V <sub>IN</sub> =100V		10		Α		
Inrush Current		V <sub>IN</sub> =264V		6		Α		
OUTPUT								
Parameter	Symbol	Test Conditions	Min.	Тур.	Max.	Unit/Note		
Output Power	Р				200	W		
Output Voltage	V <sub>OUT</sub>		23.88	24	24.12	V		
Output Current	Іоит		0		8.4	Α		
Output Voltage Accuracy			±0.5%					
Line Regulation	$\Delta V_{OUT}/\Delta V_{VPS}$	Input voltage change: ±1%	-0.5		0.5	%		
Load Regulation	ΔVουτ/ΔΙουτ	Load change from 10% to 100%	-0.5		0.5	%		
Ripple & Noise					120	mV <sub>p-p</sub>		
Efficiency	η			83		%		
Temperature Coefficient		Full Load @ 0 ~ 50°C	-0.03		0.03	%/°C		
Over Load Protection		Protection type: Shutdown the output voltage, Reset: Automatic Recovery	105		150	%		

We have been proudly serving you since 1997

ΔΙ	RS24	<b>1V</b> R	<b>R4</b>	ΔΤ
$\neg$	.1\	TVU		_

GENERAL CHARACTERISTIC							
Parameter	Symbol	Test Conditions	Min.	Тур.	Max.	Unit/Note	
Isolation Resistance				100		ΜΩ	
Frequency	fsw		50		60	Hz	
Withstand Voltage				1.5		kVAC	
Start Time	ts			200		ms	
Rise Time	tr			50		ms	
Hold Up Time	th			20		ms	
Operating Temperature Range	T <sub>opr</sub>		-10		60	°C	
Operating Relative Humidity Range	RH <sub>opr</sub>		20		90	%	
Storage Temperature Range	$T_{stg}$		-20		85	°C	
Storage Relative Humidity Range	RH <sub>stg</sub>		10		95	%	
External Dimensions			198×98×42 7.80×3.86×1.65		mm		
External Dimensions					inch		
				420		g	
Weight				0.93		lbs	
				14.82.		Oz	

# **Block Diagram**

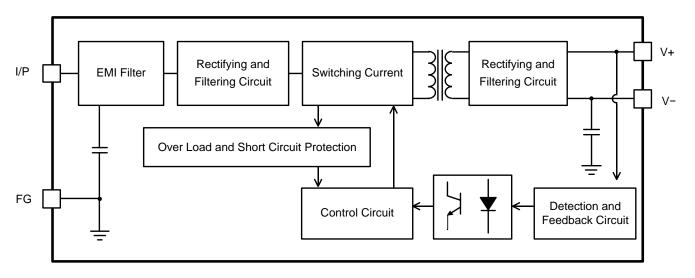


Figure 2. Power Supply Function Block Diagram

## **OUTLINE DIMENSIONS**

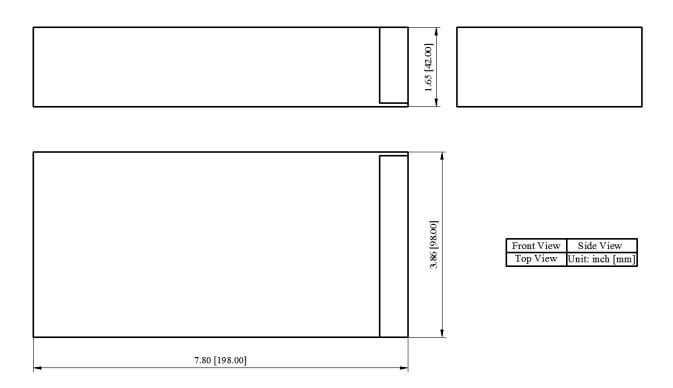


Figure 3. Outline Dimensions

# **NAMING CONVENTION**

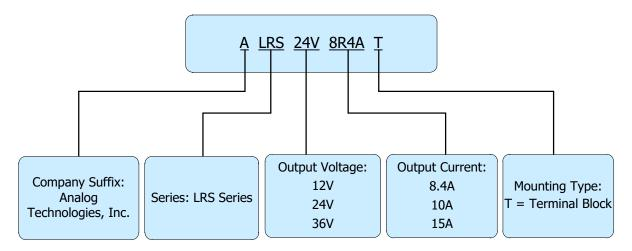


Figure 4. Naming Convention

# **ORDING INFORMATION**

Part Number	Buy Now
ALRS24V8R4AT	* **

\*: both and are our online store icons. Our products can be ordered from either one of them with the same pricing and delivery time.

Table 4. ALRS24V8R4AT Families with Different Current

Dun dood Madal	Input Voltage	Output Voltage	Output Current	Output Power	Detechant	D No*
Product Model	V	V	Α	W	Datasheet	Buy Now*
ALRS12V1R3AT	90 ~ 264	12	1.3	15	PDF	<b>* *</b>
ALRS12V2R2AT	90 ~ 264	12	2.2	25	PDF	<b>*</b>
ALRS12V3AT	90 ~ 264	12	3	36	PDF	<b>*</b> • • • • • • • • • • • • • • • • • • •
ALRS12V5AT	90 ~ 264	12	5	60	PDF	<b>*</b> • • • • • • • • • • • • • • • • • • •
ALRS12V8R4AT	90 ~ 264	12	8.4	100	PDF	<b>*</b>
ALRS12V10AT	90 ~ 264	12	10	120	PDF	<b>*</b> • • • • • • • • • • • • • • • • • • •
ALRS12V12R5AT	90 ~ 264	12	12.5	150	PDF	<b>* *</b>
ALRS12V15AT	90 ~ 264	12	15	180	PDF	<b>*</b>
ALRS12V16R7AT	90 ~ 264	12	16.7	200	PDF	<b>*</b>
ALRS12V20AT	90 ~ 264	12	20	240	PDF	<b>*</b> • • • • • • • • • • • • • • • • • • •
ALRS12V25AT	90 ~ 264	12	25	300	PDF	<b>* *</b>
ALRS12V30AT	90 ~ 264	12	30	360	PDF	<b>*</b>
ALRS12V40AT	90 ~ 264	12	40	480	PDF	<b>*</b> • *
ALRS12V50AT	90 ~ 264	12	50	600	PDF	<b>*</b> • • • • • • • • • • • • • • • • • • •
ALRS24VR65AT	90 ~ 264	24	0.65	15	PDF	<b>*</b> • *
ALRS24V1R1AT	90 ~ 264	24	1.1	25	PDF	<b>* *</b>
ALRS24V1R5AT	90 ~ 264	24	1.5	36	PDF	<b>*</b> • *
ALRS24V2R5AT	90 ~ 264	24	2.5	60	PDF	<b>*</b>
ALRS24V4R2AT	90 ~ 264	24	4.2	100	PDF	<b>*</b> • • • • • • • • • • • • • • • • • • •
ALRS24V5AT	90 ~ 264	24	5	120	PDF	<b>*</b> • • • • • • • • • • • • • • • • • • •
ALRS24V7R5AT	90 ~ 264	24	7.5	180	PDF	<b>*</b> • • • • • • • • • • • • • • • • • • •
ALRS24V8R4AT	90 ~ 264	24	8.4	200	PDF	<b>*</b> • • *

Product Model	Input Voltage	Output Voltage	Output Current	Output Power	Datasheet	Buy Now*
Product Wodel	V	V	Α	W	Datasneet	
ALRS24V10AT	90 ~ 264	24	10	240	PDF	<b>*</b>
ALRS24V12R5AT	90 ~ 264	24	12.5	300	PDF	<b>* *</b>
ALRS24V15AT	90 ~ 264	24	15	360	PDF	<b>*</b>
ALRS24V20AT	90 ~ 264	24	20	480	PDF	<b>* *</b>

\*Note: See Figure 4.

## **NOTICE**

- 1. It is important to carefully read and follow the warnings, cautions, and product-specific notes provided with electronic components. These instructions are designed to ensure the safe and proper use of the component and to prevent damage to the component or surrounding equipment. Failure to follow these instructions could result in malfunction or failure of the component, damage to surrounding equipment, or even injury or harm to individuals. Always take the necessary precautions and seek professional assistance if unsure about proper use or handling of electronic components.
- 2. Please note that the products and specifications described in this publication are subject to change without prior notice as wecontinuously improve our products. Therefore, we recommend checking the product descriptions and specifications before placing an order to ensure that they are still applicable. We also reserve the right to discontinue the production and delivery of certain products, which means that not all products named in this publication may always be available.
- 3. This means that while ATI may provide information about the typical requirements and applications of their products, they cannot guarantee that their products will be suitable for all customer applications. It is the responsibility of the customer to evaluate whether an ATI product with the specified properties is appropriate for their particular application.
- 4. ATI warrants its products to perform according to specifications for one year from the date of sale, except when damaged due to excessive abuse. If a product fails to meet specifications within one year of the sale, it can be exchanged free of charge.
- 5. ATI reserves the right to make changes or discontinue products or services without notice. Customers are advised to obtain the latest information before placing orders.
- 6. All products are sold subject to terms and conditions of sale, including those pertaining to warranty, patent infringement, and limitation of liability. Customers are responsible for their applications using ATI products, and ATI assumes no liability for applications assistance or customer product design.
- 7. ATI does not grant any license, either express or implied, under any patent right, copyright, mask work right, or other intellectual property right of ATI.

- 8. ATI's publication of information regarding third-party products or services does not constitute approval, warranty, or endorsement.
- 9. ATI retains ownership of all rights for special technologies, techniques, and designs for its products and projects, as well as any modifications, improvements, and inventions made by ATI.
- 10. Despite operating the electronic modules as specified, malfunctions or failures may occur before the end of their usual service life due to the current state of technology. Therefore, it is crucial for customer applications that require a high level of operational safety, especially in accident prevention or life-saving systems where the malfunction or failure of electronic modules could pose a risk to human life or health, to ensure that suitable measures are taken. The customer should design their application or implement protective circuitry or redundancy to prevent injury or damage to third parties in the event of an electronic module malfunction or failure.