

Constant Current LED Driver Model Number

Model Number AC84CD2.1AP3M

Input Voltage: 120-277V
Input Frequency: 50/60Hz
Side Mount/Leads Options

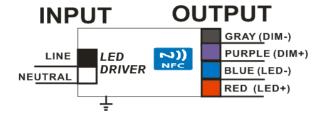
PROGRAMMABLE, DIGITAL, WIDE-RANGE AJUSTABLE CURRENT & DIMMING

ELECTRICAL SPECIFICATIONS:

Output Power	Input Power	Input Current	Min PF (full load)	Max THD (full load)	Output Voltage	Output Current	T case Max	Min Starting Temp**	IP Rating	Efficiency Up To	Dimming Protocol	Dimming Range
84W	93₩	0.94A@I20V 0.4IA@277V	>0.9	<20	24-40V	1050mA- 2100mA	90°C	-40°C	30	89%	0 to 10V	10 to 100%

**This driver can operate down to -40 °C in a non-dimming condition. Below 0 °C some flicker may be observed.

WIRING:



Lead Lengths						
Black	5.9"	Blue	5.9"	Purple	7.1"	
White	5.9"	Red	5.9"	Gray	7.1"	

PHYSICAL:



Dimensions	Length W	/idth He	eight M	ounting
AC84CD2.IAP3M	9.5"	2.4"	1.46"	8.9"

Tref max	Tc/Tre f	Ta
Value	Value	Value
90°C	55.4°C	50°C

SAFETY:

- UL and cUL Recognized
- UL Outdoor Type I
- · Class A sound rating
- Overload Protection
- Open/Short Circuit Protection
- LED driver has a life expectancy of 50,000 hours at Tcase of ≤75°C
- LED driver has a life expectancy of 100,000 hours at Tcase of ≤65°C
- Warranty: 5 yrs based on max case temp
- of <75°C; 3 yrs based on max case temp of 90°C*
- Input/Output Isolation
- FCC Title 47 CFR Part 15
- Surge Protection (3 KV)

INSTALLATION:

- •Max Remote installation distance is 18 ft
- LED driver cases should be grounded
- LED drivers shall be installed inside electrical enclosures
- 18 AWG 600V/105C tinned stranded copper lead-wires are required for installation



*AC Electronics/AC LED Power Designs warrants to the purchaser that each LED Driver will be free from defects in material or workmanship for a period of 5 years when operated at max case temp of up to <75°C; 3 years from date of manufacture when operated at a max case temp of up to 90°C when properly installed and under normal conditions of use. See <u>aceleds.com</u> for complete warranty policy.

3401 Avenue D, Arlington, TX 76011 • 800-375-6355 • www.aceleds.com



Data is based upon tests performed by AC Electronics in a controlled environment and representative performance. Actual performance can vary depending on operating conditions. Specifications are subject to change without notice. All specifications are nominal unless otherwise noted.

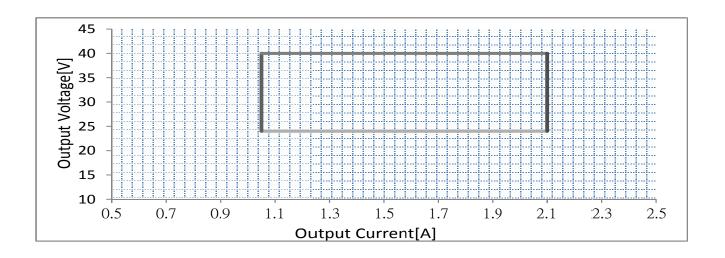
AC84CD2.1AP3M



Performance Characteristics

IOUT/VOUT CURVE

Use with NFC-V Reader App Available Free at Google App Store



CONTROL THE IOUT WITH THE PROGRAMMING WAND. DOWNLOAD SOFTWARE FROM http://www.aceleds.com/programmable.php

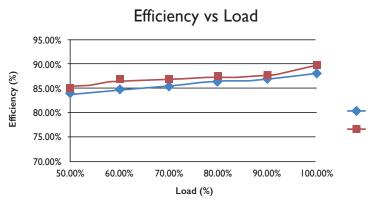
Data is based upon tests performed by AC Electronics in a controlled environment and representative performance. Actual performance can vary depending on operating conditions. Specifications are subject to change without notice. All specifications are nominal unless otherwise noted.

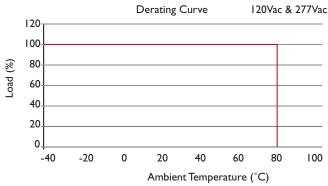


AC84CD2.1AP3M

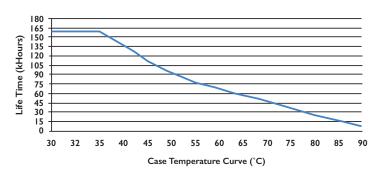
Performance Characteristics

Н

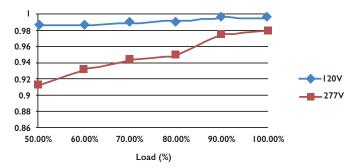




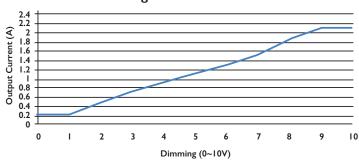
Life Time VS Case Temperature Curve







Dimming Characterisitic



Data is based upon tests performed by AC Electronics in a controlled environment and representative performance. Actual performance can vary depending on operating conditions. Specifications are subject to change without notice. All specifications are nominal unless otherwise noted.