

3401 Avenue D, Arlington, TX 76011 • 800-375-6355 • www.aceleds.com



AC-30CD700APXL

Use with NFC-V Reader App Available Free at Google App Store

 Phone Instructions

 First you must have a Android device (phone/tablet) with NFC-V app downloaded.

 Open App; then place the device on top of the driver matching up sensors untile it syncs up Basic format

 Write
 To Checks

 Insert the appropriate code from chart above
 Read

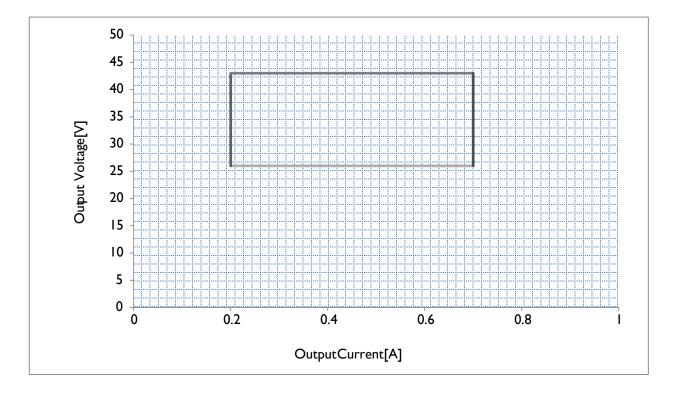
 Write
 Shows you

Successfully written will appear

IOUT/VOUT CURVE



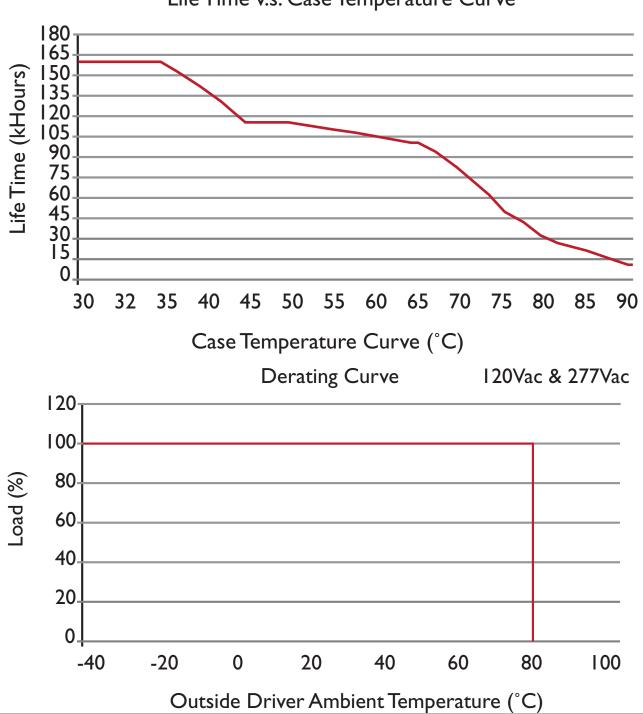
To Check: Read Read Shows you the Block - 00 00 00 00 This is where the code you input appears



CONTROL THE IOUT WITH THE PROGRAMMING WAND. DOWNLOAD SOFTWARE FROM http://www.aceleds.com/products-programmable.php

3401 Avenue D, Arlington, TX 76011 • 800-375-6355 • www.aceleds.com

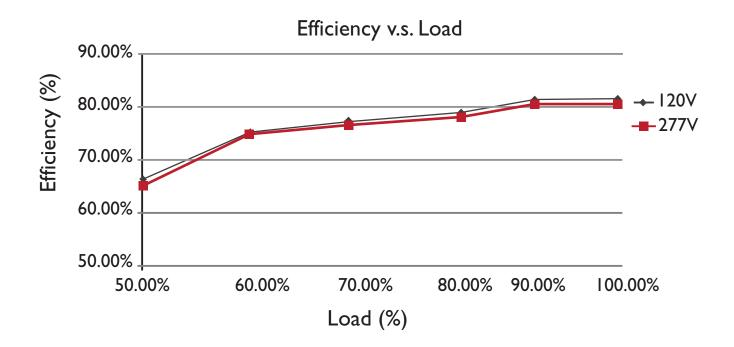


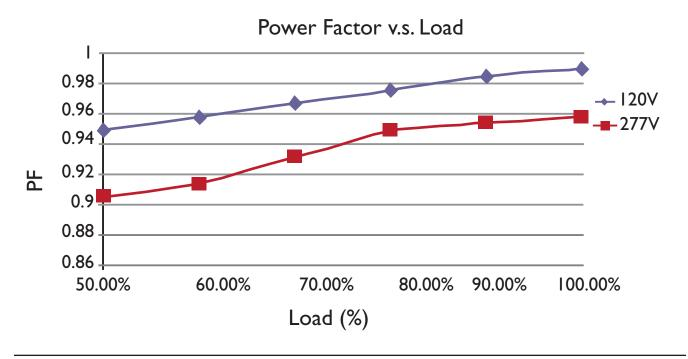


Life Time v.s. Case Temperature Curve

3401 Avenue D, Arlington, TX 76011 • 800-375-6355 • www.aceleds.com



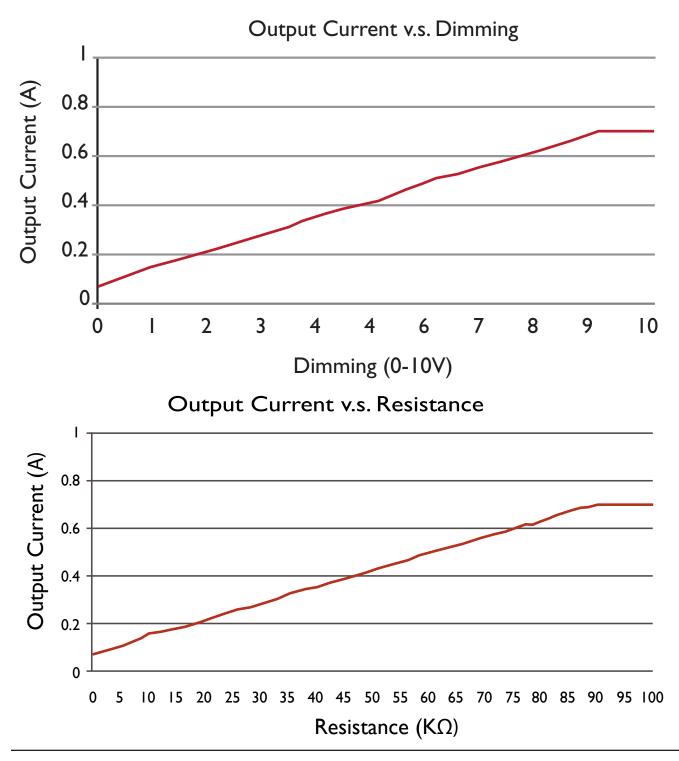




3401 Avenue D, Arlington, TX 76011 • 800-375-6355 • www.aceleds.com



AC-30CD700APXL



3401 Avenue D, Arlington, TX 76011 • 800-375-6355 • www.aceleds.com